

# Assembling stochastic quasi-Newton algorithms using GPs

Thomas Schön, Uppsala University, Sweden.

Joint work with Adrian Wills, University of Newcastle, Australia.

Workshop on Advances in Kernel Methods, University of Sheffield, Sheffield, UK, September 6, 2018.

### Mindset - Numerical methods are inference algorithms

A numerical method **estimates** a certain **latent** property **given** the result of computations.

Basic numerical methods and basic statistical models are **deeply** connected in formal ways!

Poincaré, H. Calcul des probabilités. Paris: Gauthier-Villars, 1896.

Diaconis, P. Bayesian numerical analysis. Statistical decision theory and related topics, IV(1), 163-175, 1988.

O'Hagan, A. Some Bayesian numerical analysis. Bayesian Statistics, 4, 345–363, 1992.

Hennig, P., Osborne, M. A., and Girolami, M. Probabilistic numerics and uncertainty in computations. Proceedings of the Royal Society of London A: Mathematical, Physical and Engineering Sciences, 471(2179), 2015.

probabilistic-numerics.org/

# Mindset - Numerical methods are inference algorithms

The task of a numerical algorithm is

to estimate unknown quantities from known ones.

Ex) basic algorithms that are equivalent to Gaussian MAP inference:

- Conjugate Gradients for linear algebra
- BFGS for nonlinear optimization
- Gaussian quadrature rules for integration
- Runge-Kutta solvers for ODEs

The structure of num. algs. is similar to statistical inference where

- The tractable quantities play the role of "data"/"observations".
- The intractable quantities relate to "latent" / "hidden" quantities.

#### **Problem formulation**

If computation is inference then maybe it is possible to use this in deriving new (and possibly more capable) algorithms...

What? Solve the non-convex stochastic optimization problem  $\min_{\boldsymbol{\theta}} f(\boldsymbol{\theta})$ 

when we only have access to **noisy** evaluations of  $f(\theta)$  and its derivatives.

Why? These stochastic optimization problems are common:

- When the cost function cannot be evaluated on the entire dataset.
- When numerical methods approximate  $f(\theta)$  and  $\nabla^i f(\theta)$ .
- . . .

#### How? - our contribution

How? Learn a probabilistic nonlinear model of the Hessian.

Provides a local approximation of the cost function  $f(\theta)$ .

Use this local model to compute a search direction.

Stochastic line search via a stochastic interpretation of the Wolfe conditions.

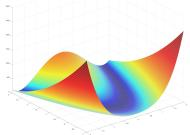
Captures second-order information (curvature) which opens up for better performance compared to a pure gradient-based method.

# Intuitive preview example – Rosenbrock's banana function

Let 
$$f(\theta) = (1 - \theta_1)^2 + 100(\theta_2 - \theta_1^2)^2$$
.

#### **Deterministic problem**

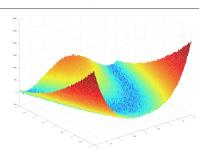
$$\min_{\theta} f(\theta)$$



#### Stochastic problem

$$\min_{\theta} f(\theta)$$

when we only have access to noisy versions of the cost function  $(\tilde{f}(\theta) = f(\theta) + e, e = \mathcal{N}(0, 30^2))$  and its noisy gradients.



#### **Outline**

**Aim:** Derive a stochastic quasi-Newton algorithm.

**Spin-off:** Combine it with particle filters for maximum likelihood identification in nonlinear state space models.

- 1. Mindset (probabilistic numerics) and problem formulation
- 2. A non-standard take on quasi-Newton
- 4. Assembling a new stochastic optimization algorithm
  - a. Representing the Hessian with a Gaussian process
  - b. Learning the Hessian
- 5. Testing ground maximum likelihood for nonlinear SSMs

#### Quasi-Newton - A non-standard take

Our problem is of the form

$$\min_{\boldsymbol{\theta}} f(\boldsymbol{\theta})$$

Idea underlying (quasi-)Newton methods: Learn a local quadratic model  $q(\theta_k, \delta)$  of the cost function  $f(\theta)$  around the current iterate  $\theta_k$ 

$$q(\theta_k, \delta) = f(\theta_k) + g(\theta_k)^{\mathsf{T}} \delta + \frac{1}{2} \delta^{\mathsf{T}} H(\theta_k) \delta$$

$$g(\theta_k) = \nabla f(\theta)\big|_{\theta=\theta_k}, \qquad H(\theta_k) = \nabla^2 f(\theta)\big|_{\theta=\theta_k}, \qquad \delta = \theta - \theta_k.$$

We have measurements of

- the cost function  $f_k = f(\theta_k)$ ,
- and its gradient  $g_k = g(\theta_k)$ .

Question: How do we update the Hessian model?

#### Useful basic facts

Line segment connecting two adjacent iterates  $\theta_k$  and  $\theta_{k+1}$ :

$$r_k(\tau) = \theta_k + \tau(\theta_{k+1} - \theta_k), \qquad \tau \in [0, 1].$$

1. The fundamental theorem of calculus states that

$$\int_0^1 \frac{\partial}{\partial \tau} \nabla f(r_k(\tau)) d\tau = \nabla f(r_k(1)) - \nabla f(r_k(0)) = \underbrace{\nabla f(\theta_{k+1})}_{g_{k+1}} - \underbrace{\nabla f(\theta_k)}_{g_k}.$$

2. The chain rule tells us that

$$\frac{\partial}{\partial \tau} \nabla f(r_k(\tau)) = \nabla^2 f(r_k(\tau)) \frac{\partial r_k(\tau)}{\partial \tau} = \nabla^2 f(r_k(\tau)) (\theta_{k+1} - \theta_k).$$

$$\underbrace{g_{k+1}-g_k}_{=y_k}=\int_0^1\frac{\partial}{\partial\tau}\nabla f(r_k(\tau))\mathrm{d}\tau=\int_0^1\nabla^2 f(r_k(\tau))\mathrm{d}\tau\underbrace{(\theta_{k+1}-\theta_k)}_{s_k}.$$

# Result – the quasi-Newton integral

With the definitions  $y_k \triangleq g_{k+1} - g_k$  and  $s_k \triangleq \theta_{k+1} - \theta_k$  we have

$$y_k = \int_0^1 
abla^2 f(r_k( au)) \mathrm{d} au s_k.$$

**Interpretation:** The difference between two consecutive gradients  $(y_k)$  constitute a **line integral observation of the Hessian**.

**Problem:** Since the Hessian is unknown there is no functional form available for it.

# Solution 1 – recovering existing quasi-Newton algorithms

Existing quasi-Newton algorithms (e.g. BFGS, DFP, Broyden's method) assume the Hessian to be constant

$$abla^2 f(r_k(\tau)) \approx H_{k+1}, \qquad \tau \in [0,1],$$

implying the following approximation of the integral (secant condition)

$$y_k=H_{k+1}s_k.$$

Find  $H_{k+1}$  by regularizing H:

$$H_{k+1} = \min_{H} \quad ||H - H_k||_W^2,$$
  
s.t.  $H = H^T, \quad Hs_k = y_k,$ 

Equivalently, the existing quasi-Newton methods can be interpreted as particular instances of Bayesian linear regression.

#### Solution 2 – use a flexible nonlinear model

The approach used here is fundamentally different.

Recall that the problem is **stochastic** and **nonlinear**.

Hence, we need a model that can deal with such a problem.

**Idea:** Represent the Hessian using a **Gaussian process** learnt from data.

Two of the remaining challenges:

- 1. Can we use line integral observations when learning a GP?
- 2. How do we ensure that the resulting GP represents a Hessian?

### GP prior for the Hessian

#### Stochastic quasi-Newton integral

$$y_k = \int_0^1 \underbrace{B(r_k(\tau))}_{=\nabla^2 f(r_k(\tau))} s_k d\tau + e_k,$$

corresponds to noisy  $(e_k)$  gradient observations.

Since  $B(x)s_k$  is a column vector, the integrand is given by

$$\operatorname{vec}(B(x)s_k) = (s_k^{\mathsf{T}} \otimes I) \operatorname{vec}(B(x)) = (s_k^{\mathsf{T}} \otimes I) \operatorname{vec}(B(x)),$$

where 
$$\operatorname{vec}(B(x)) = D\underbrace{\operatorname{vech}(B(x))}_{\widetilde{B}(x)}$$
.

Let us use a GP model for the unique elements of the Hessian

$$\widetilde{B}(\mathbf{x}) \sim \mathcal{GP}(\mu(\mathbf{x}), \kappa(\mathbf{x}, \mathbf{x}')).$$

# Resulting stochastic qN integral and Hessian model

Summary: resulting stochastic quasi-Newton integral:

$$y_k = D_k \int_0^1 \widetilde{B}(r_k(\tau)) d\tau + e_k,$$

with the following model for the Hessian

$$\widetilde{B}(\boldsymbol{\theta}) \sim \mathcal{GP}(\mu(\boldsymbol{\theta}), \kappa(\boldsymbol{\theta}, \boldsymbol{\theta'})).$$

The Hessian can now be estimated using tailored GP regression.

Linear transformations (such as an integral or a derivative) of a GP results in a new GP.

# Resulting stochastic optimization algorithm

Standard numerical optimization loop with **non-standard components**.

#### Algorithm 1 Stochastic optimization

- 1. Initialization (k = 1)
- 2. while not terminated do
  - (a) Compute a search direction  $p_k$  using the current approximation of the gradient  $g_k$  and Hessian  $B_k$ .
  - (b) Stochastic line search to find a step length  $\alpha_k$  and set

$$\theta_{k+1} = \theta_k + \alpha_k p_k.$$

- (c) Update the Hessian model (tailored GP regression).
- (d) Set k := k + 1.
- 3. end while

Curvature information is useful also for stochastic optimization.

Testing ground – nonlinear sys.id.

# Probabilistic modelling of dynamical systems

$$x_{t} = f(x_{t-1}, \theta) + w_{t}, \qquad x_{t} \mid (x_{t-1}, \theta) \sim p(x_{t} \mid x_{t-1}, \theta),$$

$$y_{t} = g(x_{t}, \theta) + e_{t}, \qquad y_{t} \mid (x_{t}, \theta) \sim p(y_{t} \mid x_{t}, \theta),$$

$$x_{0} \sim p(x_{0} \mid \theta), \qquad x_{0} \sim p(x_{0} \mid \theta),$$

$$(\theta \sim p(\theta)). \qquad (\theta \sim p(\theta)).$$

Corresponding full probabilistic model:

$$p(x_{0:T}, \theta, y_{1:T}) = \prod_{t=1}^{T} \underbrace{p(y_t \mid x_t, \theta)}_{\text{observation}} \underbrace{\prod_{t=1}^{T} \underbrace{p(x_t \mid x_{t-1}, \theta)}_{\text{dynamics}} \underbrace{p(x_0 \mid \theta)}_{\text{state}} \underbrace{p(\theta)}_{\text{param.}} \underbrace{p(\theta)}_{\text{prior}} \underbrace{p(\theta)}_{\text{prior}} \underbrace{p(\theta)}_{\text{prior}} \underbrace{p(\theta)}_{\text{param.}} \underbrace{p(\theta)}_{\text{param.}$$

#### Model = probability distribution!

### Maximum likelihood nonlinear system identification

Maximum likelihood – model the unknown parameters as a deterministic variable  $\theta$  and solve

$$\max_{\boldsymbol{\theta}} p(y_{1:T} \mid \boldsymbol{\theta}),$$

**Challenge:** The optimization problem is stochastic!

#### Cost function - the likelihood

Each element  $p(y_t | y_{1:t-1}, \theta)$  in the likelihood

$$p(y_{1:T} | \theta) = \prod_{t=1}^{T} p(y_t | y_{1:t-1}, \theta),$$

can be computed by averaging over all possible values for the state  $x_t$ ,

$$p(y_t \mid y_{1:t-1}, \boldsymbol{\theta}) = \int p(y_t \mid x_t, \boldsymbol{\theta}) \underbrace{p(x_t \mid y_{1:t-1}, \boldsymbol{\theta})}_{\text{approx. by PF}} dx_t.$$

**Non-trivial fact:** The likelihood estimates obtained from the particle filter (PF) are **unbiased**.

Tutorial paper on the use of the PF (an instance of sequential Monte Carlo, SMC) for nonlinear system identification

# ex) Simple linear toy problem

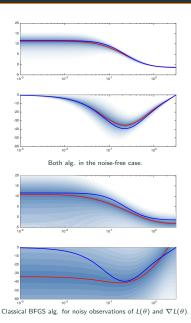
Identify the parameters  $\theta = (a, c, q, r)^T$  in

$$egin{aligned} x_{t+1} &= \mathsf{a} x_t + \mathsf{w}_t, & \mathsf{w}_t \sim \mathcal{N}(0, q^2), \ y_t &= \mathsf{c} x_t + \mathsf{e}_t, & \mathsf{e}_t \sim \mathcal{N}(0, r^2). \end{aligned}$$

#### Observations:

- The likelihood  $L(\theta) = p(y_{1:T} | \theta)$  and its gradient  $\nabla_{\theta} L(\theta)$  are available in closed form via standard Kalman filter equations.
- Standard gradient-based search algorithms applies.
- Deterministic optimization problem  $(L(\theta), \nabla_{\theta} L(\theta))$  noise-free).

# ex) Simple linear toy problem

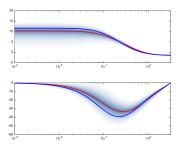


100 independent datasets.

Clear blue – True system

Red – Mean value of estimate

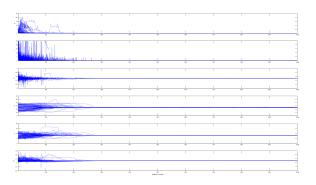
Shaded blue – individual results



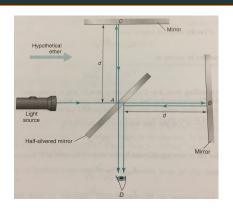
GP-based BFGS alg. with noisy observations of  $L(\theta)$  and  $\nabla L(\theta).19/27$ 

## ex) Nonlinear system

Identify the parameters 
$$\theta = (a, c, d, q, r)^T$$
 in 
$$x_{t+1} = ax_t + b\frac{x_t}{1 + x_t^2} + c\cos(1.2t) + w_t, \qquad w_t \sim \mathcal{N}(0, q^2),$$
 
$$y_t = dx_t^2 + e_t, \qquad e_t \sim \mathcal{N}(0, r^2).$$



# ex) Laser interferometry



The classic Michelson-Morley experiment from 1887.

**Idea:** Merge two light sources to create an interference pattern by superposition.

#### Two cases:

- 1. Mirror B and C at the same distance from mirror A.
- 2. Mirror B and C at different distances from mirror A.

# ex) Laser interferometry

Dynamics: constant velocity model (with unknown force w)

$$\begin{pmatrix} \dot{p} \\ \dot{v} \end{pmatrix} = \begin{pmatrix} 0 & 1 \\ 0 & 0 \end{pmatrix} \begin{pmatrix} p \\ v \end{pmatrix} + \begin{pmatrix} 0 \\ w \end{pmatrix}.$$

Measurements: generated using two detectors

$$\begin{aligned} y_1 &= \alpha_0 + \alpha_1 \cos(\kappa p) + e_1, & e_1 \sim \mathcal{N}(0, \sigma^2), \\ y_2 &= \beta_0 + \beta_1 \sin(\kappa p + \gamma) + e_2, & e_2 \sim \mathcal{N}(0, \sigma^2). \end{aligned}$$

Unknown parameters:  $\theta = \begin{pmatrix} \alpha_0 & \alpha_0 & \beta_0 & \beta_1 & \gamma & \sigma \end{pmatrix}^T$ .

Resulting maximum likelihood system identification problem

$$\max_{\boldsymbol{\theta}} p(y_{1:T} \mid \boldsymbol{\theta})$$

# ex) Laser interferometry

# Scaling up to large(r) problems

What is the key limitation of our GP-based optimization algorithm?

It does not scale to large-scale problems!


Still highly useful and competitive for small to medium sized problems.

We have developed a **new** technique that scales to **large(r)** problems.


# Scaling up to large(r) problems

#### **Key innovations:**

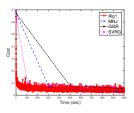
- Replace the GP with a matrix updated using fast Cholesky routines.
- Exploit a receding history of iterates and gradients akin to L-BFGS.
- Same stochastic line search applicable.



Training a deep CNN for MNIST data.



Logistic loss function with an L2 regularizer, gisette, 6 000 observations and 5 000 unknown variables.



Logistic loss function with an L2 regularizer, URL, 2 396 130 observations and 3 231 961 unknown variables.

#### **Conclusions**

**Message:** The Gaussian process can be used to construct **new algorithms** for stochastic optimization.

Derived the stochastic quasi-Newton integral.

Built a second order model to approximate the cost function.

Standard numerical optimization loop with non-standard components.

Testing ground — Probabilistic modelling of nonlinear state space models

We also have another technique that scales to large(r) problems.

# Professorships open in ML/AI

Wallenberg AI, Autonomous Systems and Software Program (WASP) is Sweden's largest ever individual research program.

Information about the project:

wasp-sweden.org/

Information about the positions:

wasp-sweden.org/wasp-ai-positions/