

# Sequential Monte Carlo and deep regression

Thomas Schön Uppsala University Sweden

Department of Engineering, University of Cambridge, Cambridge, UK January 30, 2020.

# Application – indoor localization using the magnetic field (I/II)

Aim: Compute the **position** using variations in the ambient magnetic field and the motion of the person (acceleration and angular velocities). All of this observed using sensors in a standard smartphone.



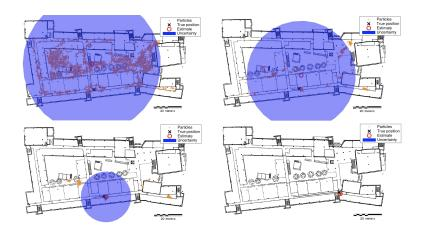
First we need a map, which we build using a tailored Gaussian process.

www.youtube.com/watch?v=enlMiUqPVJo

Arno Solin, Manon Kok, Niklas Wahlström, TS and Simo Särkkä. Modeling and interpolation of the ambient magnetic field by Gaussian processes. IEEE Transactions on Robotics, 34(4):1112–1127, 2018.

Carl Jidling, Niklas Wahlström, Adrian Wills and TS. Linearly constrained Gaussian processes. Advances in Neural Information Processing Systems (NIPS), Long Beach, CA, USA, December, 2017.

# Application – indoor localization using the magnetic field (II/II)



#### Show movie!

Arno Solin, Simo Särkkä, Juho Kannala and Esa Rahtu. Terrain navigation in the magnetic landscape: Particle filtering for indoor positioning. In Proceedings of the European Navigation Conference, Helsinki, Finland, June, 2016.

#### Aim and outline

Aim: To provide intuition for the key mechanisms underlying sequential Monte Carlo (SMC), hint at a few ways in which SMC fits into the machine learning toolbox and show a new approach to deep regression.

#### **Outline:**

- 1. Introductory example
- 2. SMC for dynamical systems
- 3. SMC is a general method
- 4. Deep probabilistic regression

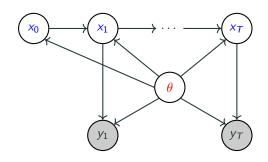
# Representing a nonlinear dynamical systems

The state space model is a Markov chain that makes use of a latent variable representation to describe dynamical phenomena.

Consists of the unobserved (state) process  $\{x_t\}_{t\geq 0}$  modelling the dynamics and the observed process  $\{y_t\}_{t\geq 1}$  modelling the relationship between the measurements and the unobserved state process:

$$x_t = f(x_{t-1}, \theta) + v_t,$$
  

$$y_t = g(x_t, \theta) + e_t.$$



# Representations using distributions and programmatic models

Representation using probability distributions

$$x_{t} \mid (x_{t-1}, \theta) \sim p(x_{t} \mid x_{t-1}, \theta),$$
  

$$y_{t} \mid (x_{t}, \theta) \sim p(y_{t} \mid x_{t}, \theta),$$
  

$$x_{0} \sim p(x_{0} \mid \theta).$$

Representation using a programmatic model

A probabilistic program encodes a probabilistic model using a particular probabilistic programming language (here Birch).

#### State space model – full probabilistic model

The **full probabilistic model** is given by

$$p(x_{0:T}, \theta, y_{1:T}) = \underbrace{\prod_{t=1}^{T} \underbrace{p(y_t \mid x_t, \theta)}_{\text{observation}}}_{\text{likelihood } p(y_{1:T} \mid x_{0:T}, \theta)} \underbrace{\prod_{t=1}^{T} \underbrace{p(x_t \mid x_{t-1}, \theta)}_{\text{dynamics}} \underbrace{p(x_0 \mid \theta)}_{\text{state}} \underbrace{p(\theta)}_{\text{param.}} \underbrace{p(\theta)}_{\text{$$

The nonlinear filtering problem involves the measurement update

$$p(\mathbf{x}_t \mid \mathbf{y}_{1:t}) = \frac{\overbrace{p(\mathbf{y}_t \mid \mathbf{x}_t)}^{\text{measurement}} \overbrace{p(\mathbf{x}_t \mid \mathbf{y}_{1:t-1})}^{\text{prediction pdf}}}{p(\mathbf{y}_t \mid \mathbf{y}_{1:t-1})},$$

and the time update

$$p(x_t \mid y_{1:t-1}) = \int \underbrace{p(x_t \mid x_{t-1})}_{\text{dynamics}} \underbrace{p(x_{t-1} \mid y_{1:t-1})}_{\text{filtering pdf}} \mathrm{d}x_{t-1}.$$

# **Sequential Monte Carlo (SMC)**

The need for approximate methods (such as SMC) is tightly coupled to the intractability of the integrals above.

SMC provide approximate solutions to **integration** problems where there is a **sequential structure** present.

The particle filter approximates  $p(x_t | y_{1:t})$  for

$$x_t = f(x_{t-1}) + v_t,$$
  
$$y_t = g(x_t) + e_t,$$

by maintaining an **empirical distribution** made up of N samples (particles)  $\{x_t^i\}_{i=1}^N$  and the corresponding weights  $\{w_t^i\}_{i=1}^N$ 

$$\underbrace{\widehat{p}(\mathbf{x}_t \mid \mathbf{y}_{1:t})}_{\widehat{\pi}(\mathbf{x}_t)} = \sum_{i=1}^N \frac{w_t^i}{\sum_{l=1}^N w_t^l} \delta_{\mathbf{x}_t^i}(\mathbf{x}_t).$$

#### SMC - in words



- 1. **Propagation:** Sample a new successor state and append it to the earlier.
- 2. **Weighting:** The weights corrects for the discrepancy between the proposal distribution and the target distribution.
- Resampling: Focus the computation on the promising parts of the state space by randomly pruning particles, while still preserving the asymptotic guarantees of importance sampling.

# Sequential Monte Carlo (SMC) – abstract

The distribution of interest  $\pi(x)$  is called the **target distribution**.

(Abstract) problem formulation: Sample from a sequence of probability distributions  $\{\pi_t(\mathbf{x}_{0:t})\}_{t\geq 1}$  defined on a sequence of spaces of increasing dimension, where

$$\pi_t(\mathbf{x}_{0:t}) = \frac{\widetilde{\pi}_t(\mathbf{x}_{0:t})}{Z_t},$$

such that  $\widetilde{\pi}_t(x_t): \mathcal{X}^t \to \mathbb{R}^+$  is known point-wise and  $Z_t = \int \pi(x_{0:t}) \mathrm{d}x_{0:t}$  is often computationally challenging.

SMC methods are a class of sampling-based algorithms capable of:

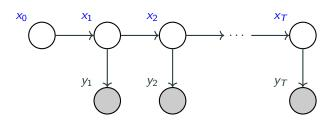
- 1. Approximating  $\pi(x)$  and compute integrals  $\int \varphi(x)\pi(x)dx$ .
- 2. Approximating the normalizing constant Z (unbiased).

Important question: How general is this formulation?

#### SMC is actually more general than we first thought

The sequence of target distributions  $\{\pi_t(\mathbf{x}_{1:t})\}_{t=1}^n$  can be constructed in many different ways.

The most basic construction arises from **chain-structured graphs**, such as the state space model.



$$\underbrace{p(x_{1:t} \mid y_{1:t})}_{\pi_t(x_{1:t}} = \underbrace{\frac{\widetilde{\pi}_t(x_{1:t})}{p(x_{1:t}, y_{1:t})}}_{Z_t}$$

#### SMC can be used for general graphical models

SMC methods are used to approximate a sequence of probability distributions on a sequence of spaces of increasing dimension.

#### Key idea:

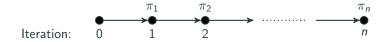
- Introduce a sequential decomposition of any probabilistic graphical model.
- 2. Each **subgraph** induces an intermediate target dist.
- 3. Apply SMC to the sequence of intermediate target dist.

SMC also provides an unbiased estimate of the normalization constant!

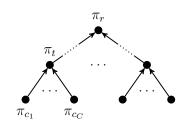
Christian A. Naesseth, Fredrik Lindsten and TS. Sequential Monte Carlo methods for graphical models. In Advances in Neural Information Processing Systems (NIPS) 27, Montreal, Canada, December, 2014.

# Going from classical SMC fo D&C-SMC

The computational graph of classic SMC is a sequence (chain)



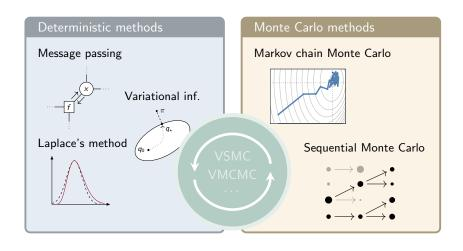
D&C-SMC generalize the classical SMC framework from sequences to trees.



Fredrik Lindsten, Adam M. Johansen, Christian A. Naesseth, Bonnie Kirkpatrick, TS, John Aston and Alexandre Bouchard-Côté.

Divide-and-Conquer with Sequential Monte Carlo. Journal of Computational and Graphical Statistics (JCGS), 26(2):445-458, 2017.

# **Approximate Bayesian inference – blending**



# Blending deterministic and Monte Carlo methods

Deterministic methods:

Good: Accurate and rapid inference

Bad: Results in biases that are hard to quantify

#### Monte Carlo methods:

Good: Asymptotic consistency, lots of theory available

Bad: Can suffer from a high computational cost

Examples of freedom in the SMC algorithm that opens up for blending:

The proposal distributions can be defined in many ways.

The intermediate target distributions can be defined in many ways.

Leads to very interesting and useful algorithms, many of them still remain to be discovered and explored.

Deep probabilistic regression

#### Background: regression using deep neural networks

Supervised regression: learn to predict a continuous output (target) value  $y^* \in \mathcal{Y} = \mathbb{R}^K$  from a corresponding input  $x^* \in \mathcal{X}$ , given a training set  $\mathcal{D}$  of i.i.d. input-output data

$$\mathcal{D} = \{(x_n, y_n)\}_{n=1}^N, \qquad (x_n, y_n) \sim p(x, y).$$


Deep neural network (DNN): a function  $f_{\theta}: \mathcal{X} \to \mathcal{Y}$ , parameterized by  $\theta \in \mathbb{R}^{P}$ , that maps an input  $x \in \mathcal{X}$  to an output  $f_{\theta}(x) \in \mathcal{Y}$ .

# Our ongoing work on deep regression

Deep learning for classification is handled using standard losses and output representations.

This is **not** the case when it comes to regression.

Train a model  $p(y | x; \theta)$  of the conditional target density using a DNN to predict the un-normalized density directly from input-output pair (x, y).







# Four existing approaches: 1. Direct regression

Train a DNN  $f_{\theta}: \mathcal{X} \to \mathcal{Y}$  to directly predict the target  $y^* = f_{\theta}(x^*)$ .

Learn the parameters  $\theta$  by minimizing a loss function  $\ell(f_{\theta}(x_n), y_n)$ , penalizing discrepancy between prediction  $f_{\theta}(x_n)$  and ground truth  $y_n$ 

$$J(\theta) = \frac{1}{N} \sum_{n=1}^{N} \ell(f_{\theta}(x_n), y_n), \qquad \theta = \underset{\theta'}{\operatorname{arg \, min}} \ J(\theta').$$

Common choices for  $\ell$  are the  $L^2$  loss,  $\ell(\hat{y}, y) = \|\hat{y} - y\|_2^2$ , and the  $L^1$  loss.

Minimizing  $J(\theta)$  then corresponds to minimizing the negative log-likelihood  $\sum_{n=1}^{N} -\log p(y_n \mid x_n; \theta)$ , for a specific model  $p(y \mid x; \theta)$  of the conditional target density.

**Ex:** The  $L^2$  loss corresponds to a fixed-variance Gaussian model:

$$p(y | x; \theta) = \mathcal{N}(y; f_{\theta}(x), \sigma^2).$$

# Four existing approaches: 2. Probabilistic regression

Why not explicitly employ this probabilistic perspective and try to create more flexible models  $p(y \mid x; \theta)$  of the conditional target density  $p(y \mid x)$ ?

**Probabilistic regression:** train a DNN  $f_{\theta}: \mathcal{X} \to \mathcal{Y}$  to predict the parameters  $\phi$  of a certain family of probability distributions  $p(y; \phi)$ , then model p(y|x) with

$$p(y \mid x; \theta) = p(y; \phi(x)), \qquad \phi(x) = f_{\theta}(x).$$

The parameters  $\theta$  are learned by minimizing  $\sum_{n=1}^{N} -\log p(y_n \mid x_n; \theta)$ .

Ex: A general 1D Gaussian model can be realized as:

$$p(y \mid x; \theta) = \mathcal{N}(y; \mu_{\theta}(x), \sigma_{\theta}^{2}(x)), \qquad f_{\theta}(x) = \left(\mu_{\theta}(x) \quad \log \sigma_{\theta}^{2}(x)\right)^{\mathsf{T}} \in \mathbb{R}^{2}.$$

# Four existing approaches: 3. Confidence-based regression

The quest for improved regression accuracy has also led to the development of more specialized methods.

Confidence-based regression: train a DNN  $f_{\theta}: \mathcal{X} \times \mathcal{Y} \to \mathbb{R}$  to predict a scalar confidence value  $f_{\theta}(x,y)$ , and maximize this quantity over y to predict the target

$$y^* = \underset{y}{\operatorname{arg\,max}} f_{\theta}(x^*, y)$$

The parameters  $\theta$  are learned by generating **pseudo** ground truth confidence values  $c(x_n, y_n, y)$ , and minimizing a loss function  $\ell(f_{\theta}(x_n, y), c(x_n, y_n, y))$ .

# Four existing approaches: 4. Regression-by-classification

Discretize the output space  $\mathcal Y$  into a finite set of  $\mathcal C$  classes and use standard classification techniques...

#### High-level description of our idea

#### **Confidence-based regression** give impressive results, but:

- 1. they require important (and tricky) task-dependent design choices (e.g. how to generate the pseudo ground truth labels)
- 2. and usually lack a clear probabilistic interpretation.

#### Probabilistic regression is straightforward and generally applicable, but:

1. it can usually not compete in terms of regression accuracy.

Our construction **combines the benefits** of these two approaches while **removing the problems** above.

# Our (simple and very general) construction

A general regression method with a **clear probabilistic interpretation** in the sense that we learn a model  $p(y | x, \theta)$  without requiring  $p(y | x, \theta)$  to belong to a particular family of distributions.

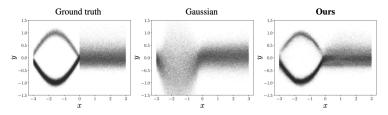
Let the DNN be a function  $f_{\theta}: \mathcal{X} \times \mathcal{Y} \to \mathbb{R}$  that maps an input-output pair  $\{x_n, y_n\}$  to a scalar value  $f_{\theta}(x_n, y_n) \in \mathbb{R}$ .

Define the resulting (flexible) probabilistic model as

$$p(y \mid x, \theta) = \frac{e^{f_{\theta}(x,y)}}{Z(x, \theta)}, \qquad Z(x, \theta) = \int e^{f_{\theta}(x,y)} dy$$

# Learning flexible deep conditional target densities

1D toy illustration showing that we can learn multi-modal and asymmetric distributions, i.e. our model is **flexible**.



We train by maximizing the log-likelihood:

$$\max_{\theta} \sum_{n=1}^{N} \log p(y_n \mid x_n, \theta) = \max_{\theta} \sum_{n=1}^{N} -\log \underbrace{\left(\int e^{f_{\theta}(x_n, y)} dy\right)}_{Z(x_n, \theta)} + f_{\theta}(x_n, y_n)$$

**Challenge:** Requires the normalization constant to be evaluated...

**Solution:** Monte Carlo! (via a simple importance sampling construction)

# Training the model

$$p(y \mid x, \theta) = \frac{e^{f_{\theta}(x,y)}}{Z(x,\theta)}, \qquad Z(x,\theta) = \int e^{f_{\theta}(x,y)} dy$$

The parameters  $\theta$  are learned by minimizing  $\sum_{n=1}^{N} -\log p(y_n \mid x_n; \theta)$ .

Use importance sampling to evaluate  $Z(x, \theta)$ :

$$\begin{aligned} -\log p(y_n \mid x_n; \boldsymbol{\theta}) &= \log \left( \int e^{f_{\boldsymbol{\theta}}(x_n, y)} dy \right) - f_{\boldsymbol{\theta}}(x_n, y_n) \\ &= \log \left( \int \frac{e^{f_{\boldsymbol{\theta}}(x_n, y)}}{q(y)} q(y) dy \right) - f_{\boldsymbol{\theta}}(x_n, y_n) \\ &\approx \log \left( \frac{1}{M} \sum_{k=1}^{M} \frac{e^{f_{\boldsymbol{\theta}}(x_n, y^{(k)})}}{q(y^{(k)})} \right) - f_{\boldsymbol{\theta}}(x_n, y_n), \quad y^{(k)} \sim q(y). \end{aligned}$$

Use a Gaussian mixture as proposal.

#### Prediction at test time

Train a DNN  $f_{\theta}: \mathcal{X} \times \mathcal{Y} \to \mathbb{R}$  to predict  $f_{\theta}(x, y)$  and model  $p(y \mid x)$  with

$$p(y \mid x, \theta) = \frac{e^{f_{\theta}(x,y)}}{Z(x,\theta)}, \qquad Z(x,\theta) = \int e^{f_{\theta}(x,y)} dy.$$

The parameters  $\theta$  are learned by minimizing  $\sum_{n=1}^{N} -\log p(y_n \mid x_n; \theta)$ .

Given a test input  $x^*$ , we predict the target  $y^*$  by maximizing  $p(y \mid x^*; \theta)$ 

$$y^* = \underset{y}{\operatorname{arg \, max}} \ p(y \mid x^*; \frac{\theta}{\theta}) = \underset{y}{\operatorname{arg \, max}} \ f_{\theta}(x^*, y).$$

By designing the DNN  $f_{\theta}$  to be differentiable w.r.t. targets y, the gradient  $\nabla_y f_{\theta}(x^*, y)$  can be efficiently evaluated using auto-differentiation.

Use gradient ascent to find a local maximum of  $f_{\theta}(x^*, y)$ , starting from an initial estimate  $\hat{y}$ .

#### **Experiments**

Good results on four different computer vision (regression) problems:

- 1. Object detection, 2. Age estimation, 3. Head-pose estimation and
- 4. Visual tracking.

Task (visual tracking): Estimate a bounding box of a target object in every frame of a video. The target object is defined by a given box in the first video frame.



#### Show Movie!

#### Conclusion

SMC provide approximate solutions to **integration** problems where there is a **sequential structure** present.

- SMC is more general than we first though.
- SMC can indeed be computationally challenging, but it comes with rather well-developed analysis and guarantees.
- There is still a lot of freedom waiting to be exploited.
- Constructed a practical deep flexible model for regression

Forthcoming SMC introduction written with an ML audience in mind

Christian A. Naesseth, Fredrik Lindsten, and TS. Elements of sequential Monte Carlo. Foundations and Trends in Machine Learning, 2019.

**Backup slides** 

# Recent developments working with the trend of blending

#### Develop new approximating families of distributions.

Naesseth, C. A., Linderman, S. W., Ranganath, R. and Blei, D. M. Variational Sequential Monte Carlo. Proceedings of the 21st International Conference on Artificial Intelligence and Statistics (AISTATS), 2018.

Maddison, C. J., Lawson, D., Tucker, G., Heess, N., Norouzi, M., Mnih, A., Doucet, A. and Teh, Y. W. Filtering variational objectives. In Advances in Neural Information Processing Systems (NIPS), 2017.

Le, T. A., IgI, M., Rainforth, T., Jin, T. and Wood, F. Auto-encoding sequential Monte Carlo. In International Conference on Learning Representations (ICLR), 2018.

#### Alter the intermediate targets to take "future variables" into account.

Results in "additional intractability" – use deterministic methods.

Alternative interpretation: Use SMC as a post-correction for the bias introduced by the deterministic methods.

Lindsten, F., Helske, J. and Vihola, M. Graphical model inference: Sequential Monte Carlo meets deterministic approximations. In Advances in Neural Information Processing Systems (NeurIPS), 2018.

"The combination of the two ideas mentioned above".

Lawson, D., Tucker, G., Naesseth, C. A., Maddison, C. J., Adams, R. P., and Teh, Y. W. Twisted Variational Sequential Monte Carlo. Bayesian Deep Learning (NeurIPS Workshop), 2018.